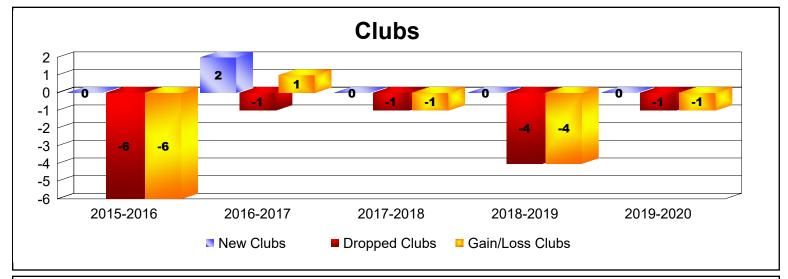
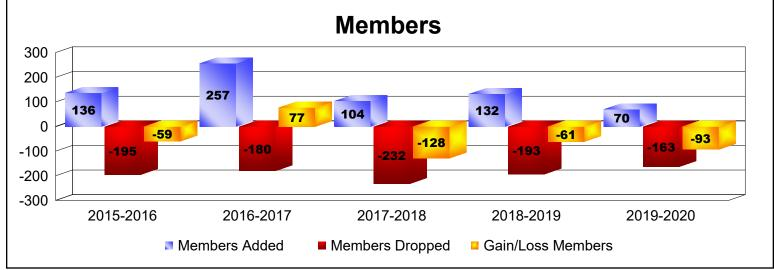
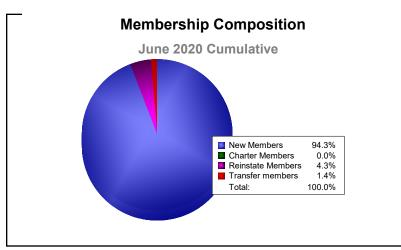
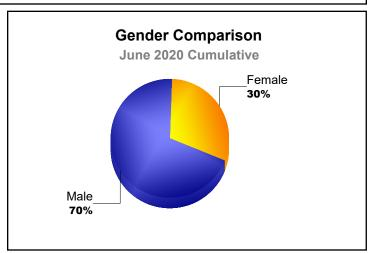
District 31 N As of June 2020 Cumulative

Year	New Clubs	Dropped Clubs	Gain/ Loss Clubs	New Members	Charter Members	Reinstate Members	Transfer Members	Total Member Added	Total Members Dropped	Gain/ Loss Members
2015-2016	0	-6	-6	119	3	4	10	136	-195	-59
2016-2017	2	-1	1	187	52	7	11	257	-180	77
2017-2018	0	-1	-1	98	0	1	5	104	-232	-128
2018-2019	0	-4	-4	111	3	8	10	132	-193	-61
2019-2020	0	-1	-1	66	0	3	1	70	-163	-93
Average	0	-3	-2	116	12	5	7	140	-193	-53









MBR0065 Page 1 of 1 7/7/2020 3:43:18AM